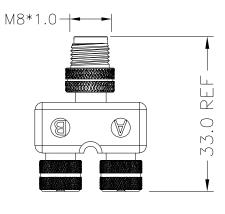
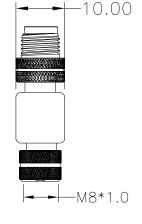
MALE



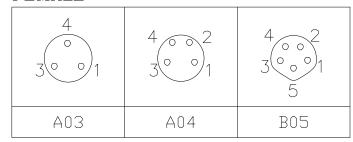


(2X) FEMALE

MALE

1 • • 3	2 4	2 4 5 5
A03	A04	B05

FEMALE



NOTE:

MATERIAL

M12 INSULATOR

SPLITTER HOUSING CONTACT

NUT

PA66, UL94V-0, BLACK

PVC & HD PE, UL94V-0, BLACK GOLD FLASH PLATED BRASS

NICKEL PLATED BRASS

ELECTRICAL

VOLTAGE

RATED CURRENT

INSULATOR RESISTANCE CONTACT RESISTANCE

MATING CYCLES

1.5A(5P) / 3A(3/4P) 30V(5P) / 60V(3/4P)100 MOhms MIN.

10 mOhms MAX. 100 CYCLES MIN

ENVIRONMENT

IP RATING

OPERATION TEMPERATURE

-40°C TO +85°C

IP67 (UNCOUPLED & COUPLED)

RECOMMENDED TORQUE

0.4Nm TO 0.8Nm

<u>Y54-YYY-MFF</u>R00<u>1</u>

SERIES

Y54 = M8 Y-SPLIT ADAPTER

CONTACT ARRANGEMENT

A03 = (3X) 3P A - CODE

A04 = (3X) 4P A-CODEB05 = (3X) 5P B-CODE

GENDER -

MFF = MALE / FEMALE / FEMALE

CONTACT PLATING -

1 = GOLD FLASH

ROHS COMPLIANT



THESE DRAWINGS AND SPECIFICATIONS ARE THE PROPERTY OF NorComp AND SHALL NOT BE REPRODUCED, COPIED OR USED AS THE BASIS FOR THE MANUFACTURE OR SALE OF APPARATUS WITHOUT WRITTEN PERMISSION.

DRAWN:
J. KADEL

DATE: 12/20/2021 TOLERANCES
.x ±0.5
.xx ±0.2
ANGULAR ±1°

UNITS = mm

DO NOT SGALE FROM DRAWING

1



SCALE: SHEET NTS

DWG NO.

Y54-YYY-MFFR001

OF

REV

3