PanZone® Wall Mount Cabinet



specifications

Hinged wall mount cabinet shall be constructed from steel and capable of managing 12, 18, or 26 rack units of active and passive networking equipment. The cabinet shall have hinged doors on front and back for complete access to networking equipment. The cabinet shall have removable and locking side panels. Cabinet shall allow use of standard length patch cords and have capabilities for managing all patch cord slack without blocking ventilation openings or vertical pathways. Cabinet shall be engineered to allow proper climate control for use with various networking equipment including Power over Ethernet (PoE) switches and Uninterrupted Power Supplies (UPS).



technical information

Standards:	Accepts 19" EIA rack mount panels and equipment.						
Performance:	Tested to 2X the working load rating						
	12 RU 250 lbs.						
	18 RU 300 lbs.						
	26 RU 350 lbs.						
Packaging:		Cabinet and keys, locks, two adjustable #12-24 threaded rails, removable cover panel for vent on top of cabinet, assembly hardware and rear cable routing accessory kit.					
Part Number	No. of Rack Units	Height In. (mm)	Width In. (mm)				
PZWMC12*	12	23.8 (605)	25.0 (635)				
PZWMC1230*	12	23.8 (605)	25.0 (635)				
PZWMC18*	18	34.0 (864)	25.0 (635)				
PZWMC1830*	18	34.0 (864)	25.0 (635)				
PZWMC26*	26	48.1 (1224)	25.0 (635)				
PZWMC2630*	26	48.1 (1224)	25.0 (635)				
PZWMC1230WH	12	23.8 (605)	25.0 (635)				
PZWMC1830WH	18	34.0 (864)	25.0 (635)				
PZWMC2630WH	26	48.1 (1224)	25.0 (635)				

key features and benefits

Structurally engineered design	Allows cabinet to swing freely for easy operation even under maximum load capacity
Horizontal slack manager (available)	Improves cable routing by enabling front accessible moves, adds, and changes; increases airflow through the cabinet because patch cords are no longer in the vertical channel blocking side ventilation
Thermal management system	Optimizes airflow for improved heat dissipation from various switches and power supplies
Fan kits (available)	Provides additional ventilation for multiple switches or PoE enabled devices; use in cabinets with a windowed door
Adjustable equipment rails (0.9" increments)	Increases usable cabinet depth by accommodating various equipment including 1 RU or 2 RU PoE switches up to 26.8" deep. The cabinet will also accommodate 2.3" of room in the front of the cabinet for patch cords and cable management
Rack spaces identification	Allows for quick and easy location of rack spaces speeding installation of horizontal rack mount products
Grounding kit (available)	Complies with TIA/EIA grounding and bonding specifications
Removable and locking side panels	Allows for easy, secured access to installed equipment and cable routing

applications

The PanZone® Wall Mount Cabinet is a zone cabling solution for connecting anywhere from 96 zsecurity is a concern. There are two options for cable routing and management inside the cabinet. The optional horizontal slack manager can be installed between an active network switch and patch panel to manage the patch cords, which is especially useful for high-density applications. This method allows for improved

airflow and cooling of network equipment and is of particular benefit for PoE applications. The second option is to use traditional horizontal cable managers located adjacent to the patch panels to route the patch cords and any slack should be bundled in the cabinet's vertical channel. Optional rear equipment rails provide additional support for network equipment up to 26.8" deep, providing versatility for greater range of applications.

PanZone® Wall Mount Cabinets

Windowed Door: PZWMC12^

PZWMC1230^ PZWMC18^ PZWMC1830^

PZWMC26[^]

PZWMC2630^

White: PZWMC1230WH PZWMC1830WH

PZWMC2630WH

PanZone® Cable Management Options

Horizontal slack

manager: PZCHSM2

Cable bend radius post. 3":

t, 3": PZBR3

Cable bend radius

post, 3.5": PZBR3.5

Cable bend radius

post, 4":

Strain relief bracket, 2" offset: SRB19BLY

PanZone® Accessories

Fan kit, 51 cfm: PZCFK
Fan kit, 120 cfm: PZWMCFKHF

Fan filter replacement: PZCFR

Grounding kit:

White:

Rear equipment rails kit, #12-24 threaded:

PZWMC12RR

PZWMCGK

PZWMC18RR

PZWMC26RR

PZBR4

PZWMC12RRWH PZWMC18RRWH

PZWMC26RRWH

Combination Lock Kit: PZWMC-CL 1 RU Shelf: SRM19FM1

1 RU Shelf: SRM19FM1 2 RU Shelf: SRM19FM2

PanZone® Solid UTP Patch Cords**

Cat. 6A, plenum, plug to plug, blue:

ie: UZPPBU

Cat. 6, plenum, plug

to plug, blue: UPPBU*

PanZone® Solid STP Patch Cords*

Cat. 6A, plenum, plug

to plug, blue:

SAPPBU*

Power Strips 19" Horizontal

15 A: P12B01M **20 A:** P12B19M

Mini-Com® Modular Patch Panels

24-port: CPPL24WBLY 48-port: CPPL48WBLY

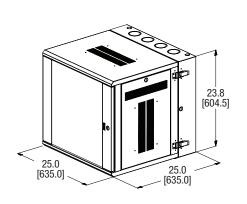
Replace ^ with W for windowed doors or P for perforated doors.

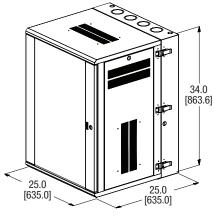
- *Zone cords are available in 10 to 100 ft. lengths in 5 ft. increments. And 100 to 150 ft. lengths in 10 ft. increments.
- **Plug to Plug versions are listed. Jack to Plug and Jack to Jack options are also available.

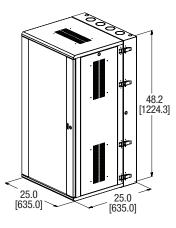
www.panduit.com

PanZone® Wall Mount Cabinet

Part Number	Color	Number of Rack Units	Depth In. (mm)	Load Rating Lbs. (kg)	Door
PZWMC12W	Black	25 (635) 12 30 (762)	25 (635)	250 (113.4)	Windowed
PZWMC12P					Perforated
PZWMC123OW			30 (762)		Windowed
PZWMC1230P					Perforated
PZWMC1230WH	White			Windowed	
PZWMC18W	Black	18	30 (762)	300 (136.1)	Windowed
PZWMC18P					Perforated
PZWMC1830W			30 (762)		Windowed
PZWMC1830P					Perforated
PZWMC1830WH	White				Windowed
PZWMC26W	- Black - White	26	25 (635)	350 (158.8)	Windowed
PZWMC26P					Perforated
PZWMC2630W			30 (762)		Windowed
PZWMC2630P					Perforated
PZWMC2630WH					Windowed







18 RU Wall Mount Cabinet

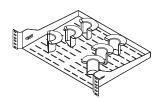
18 RU Wall Mount Cabinet

26 RU Wall Mount Cabinet

PanZone® Wall Mount Cabinet Cable Management Options and Accessories








PZCHSM2 Horizontal Slack Manager, 2 RU



PZBR4 4" Bend Radius Post Kit



PZWMC**RR Rear Equipment



PZWMCGK Grounding Ki



PZCFK Fan Kit

**12, 18, or 26 to align with Wall Mount Cabinet size. Dimensions are in inches. [Dimensions in brackets are metric].

WORLDWIDE SUBSIDIARIES AND SALES OFFICES

PANDUIT US/CANADA Phone: 800.777.3300 PANDUIT EUROPE LTD. London, UK Phone: 44.20.8601.7200 PANDUIT SINGAPORE PTE. LTD. Republic of Singapore Phone: 65.6305.7575 PANDUIT JAPAN Tokyo, Japan Phone: 81.3.6863.6000 PANDUIT LATIN AMERICA Guadalajara, Mexico Phone: 52.33.3777.6000 PANDUIT AUSTRALIA PTY. LTD. Victoria, Australia Phone: 61.3.9794.9020

For a copy of Panduit product warranties, log on to www.panduit.com/warranty

